

# PHILIPPINE EXPORT AND IMPORT STATISTICS MARCH 2024 PRELIMINARY RESULTS





YEAR-ON-YEAR **GROWTH RATE** 



**-7.3**%



-20.0%



-3.18

-36.6%



## **EXPORTS: TOP THREE COMMODITY GROUPS**IN TERMS OF FOB VALUE IN BILLION USD



#### Top Three Countries of Destination

(In terms of FOB Value in billion USD)



United States S Of America



Hong Kong

S 0.88



People's Republic of China

0.84

#### **Top Three Countries of** Origin

(In terms of FOB Value in billion USD)

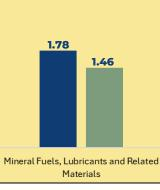


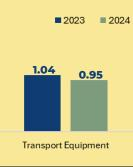




### IMPORTS: TOP THREE COMMODITY GROUPS


IN TERMS OF FOB VALUE IN BILLION USD 2.50 2.36 2.01 2.00 1.50 1.00 0.50 0.00 Electronic Products





#### **HIGHEST DEFICIT/SURPLUS AMONG MAJOR TRADING PARTNERS**

IN TERMS OF FOB VALUE IN BILLION USD



DID YOU KNOW? The country's Coconut Oil exportation in March

2024 reached 121.78 thousand metric tons, which amounted to USD 132.85 million or 2.2 percent share to the total export value.

In March 2024, the top three destinations for the export of Coconut Oil were United States of (USD 33.02 million), America the (USD 32.58 million), and Indonesia Netherlands (USD 17.02 million ).

Sources of basic data: Single Administrative Documents (Export Document, and Import Entry and Internal Revenue Declaration) from Bureau of Customs, Philippine Economic Zone Authority, Clark Development Corporation, e-Konek Pilipinas Inc., InterCommerce Network Services and Cargo Data Exchange Center, Inc.











Like us on Facebook:



