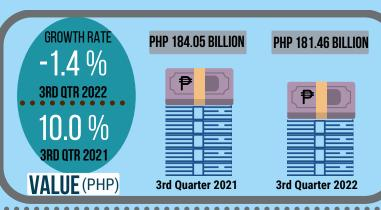
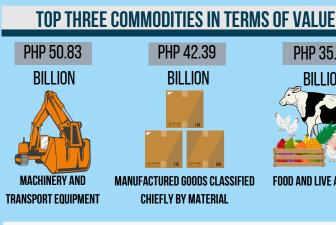


DOMESTIC TRADE STATISTICS

THIRD QUARTER 2022 (PRELIMINARY)














FOOD AND LIVE ANIMALS CHIEFLY BY MATERIAL

TOP THREE COMMODITIES IN TERMS OF QUANTITY



0.79 MILLION TONS

0.67 MILLION TONS



RELATED MATERIALS





MINERAL FUELS, LUBRICANTS AND FOOD AND LIVE ANIMALS MANUFACTURED GOODS CLASSIFIED CHIEFLY BY MATERIAL

TOP THREE REGIONS IN TERMS OF VALUE AND QUANTITY

